

0

JULY

ост

NOV

DEC

JAN

SEPT

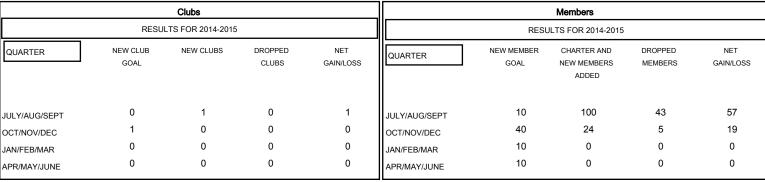
AUG


MONTHLY MEMBERSHIP PROGRESS REPORT

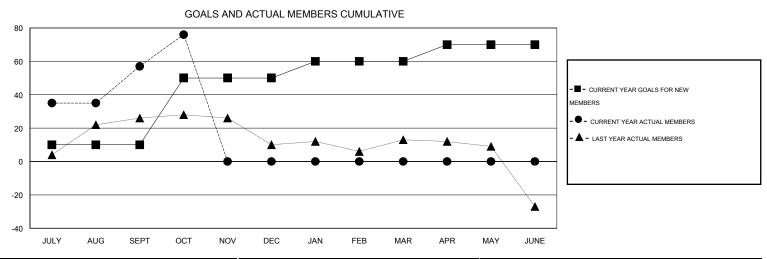
District 8 S

Results as of: 10/31/2014

CMT: HAL GRIFFIN LOCATION LOUISIANA GMT CA 1







MAR

APR

FEB

JUNE

MAY

DROPPED CLUBS: 0				702 (58.60%)	
DROPPED MEMBERS			FEMALE	496 (41.40%)	
DECEASED	11 0	CLICK HERE FOR HEALTH ASSESSMENT DATA	FAMILY UNIT MEMBERS		343
OTHER	37		HEAD OF HOUSEHOLD 1		160
TOTAL	48		NON-HEAD OF HOUSEHOL	D	183